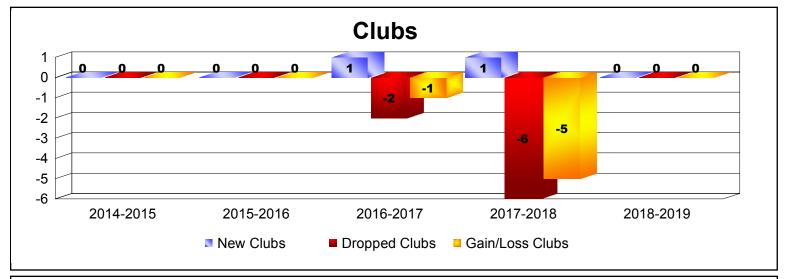
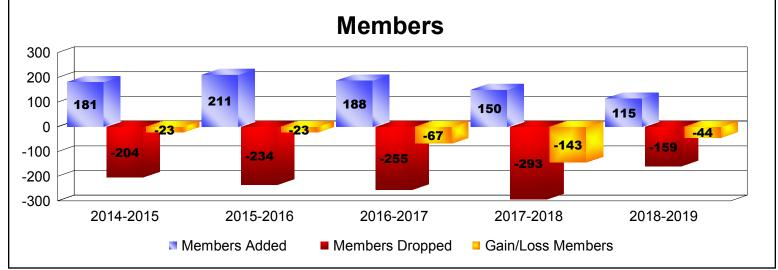
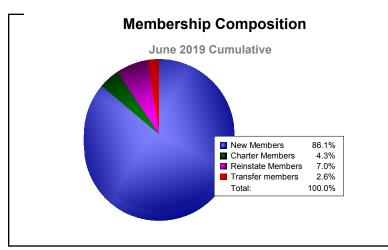
District 13 OH3

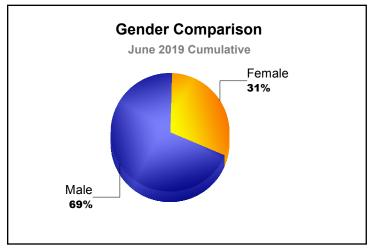
As of June 2019 Cumulative

Year	New Clubs	Dropped Clubs	Gain/ Loss Clubs	New Members	Charter Members	Reinstate Members	Transfer Members	Total Member Added	Total Members Dropped	Gain/ Loss Members
2014-2015	0	0	0	162	0	7	12	181	-204	-23
2015-2016	0	0	0	176	2	28	5	211	-234	-23
2016-2017	1	-2	-1	152	29	1	6	188	-255	-67
2017-2018	1	-6	-5	94	27	5	24	150	-293	-143
2018-2019	0	0	0	99	5	8	3	115	-159	-44
Average	0	-2	-1	137	13	10	10	169	-229	-60









MBR0065 Page 1 of 1 10/3/2019 3:10:28PM